CYTOINSIGHT GSL

AUTOMATED IMAGE ANALYSIS & CASE MANAGEMENT SYSTEM

REDUCE TIME TO RESULTS & IMPROVE THE CONSISTENCY OF YOUR CYTOGENOMIC ANALYSIS



INTRODUCING CYTOINSIGHT GSL

Our new, comprehensive
Cytogenomics solution that
improves quality and turnaround
time from acquisition to analysis
while reducing hands-on time at
every step in your process.



FOR RESEARCH USE ONLY. NOT FOR USE IN DIAGNOSTIC PROCEDURES.



LeicaBiosystems.com



THE CYTOINSIGHT GSL SYSTEM AUTOMATES THE TIME-CONSUMING STEPS SO THE TECHNOLOGIST CAN CONCENTRATE ON ANALYSIS WHILE IMPROVING TIME TO RESULTS.

Scanning, Capture, Analysis, and Reporting Modules for:

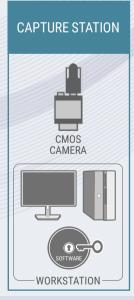
- Karyotyping
- FISH
- Tissue FISH
- M-FISH
- Karyotype CGH

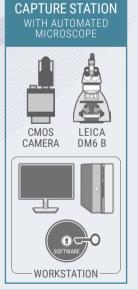
- Flexible karyotyping for non-human species
- Automated / manual spot counting for cellular FISH
- Multi-session scoring
- Integrated flexible reporting
- Remote access

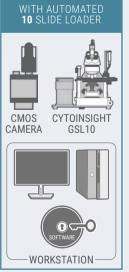


INCREASE AUTOMATION & DECREASE HANDS-ON TECH TIME

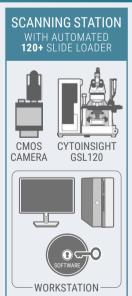








SCANNING STATION



FOR RESEARCH USE ONLY. NOT FOR USE IN DIAGNOSTIC PROCEDURES.

LEICA BIOSYSTEMS IS AN INTERNATIONAL COMPANY WITH A STRONG NETWORK OF WORLDWIDE CUSTOMER SERVICES For detailed contact information on your nearest sales office or distributor please visit our website: LeicaBiosystems.com