Advancing Cancer Diagnostics Improving Lives





MAKE A DIFFERENCE TO ACCURACY AND TIMELINESS


Pathologists need the complete case to provide patients with an accurate diagnosis.

BOND-III processes protocol steps simultaneously. This allows a single BOND-III to complete five cases (30 slides) in 2.5 Hours. For labs with multiple instruments, speeds can be even faster.

Exceed your pathologist's TAT expectations for complete case delivery.

HEMATOPATHOLOGY PANELS			
Panel A 2:33:06	Panel B 2:36:07	Panel C 2:28:39	Panel D 2:28:39
BCL2	BCL2	BCL2	BCL2
BCL6	BCL6	CD3	BCL6
CD3	CD3	CD5	CD3
CD5	CD5	CD10	CD10
CD10	CD10	CD20	CD20
CD20	CD20	CD21	CD45
CD21	CD21	CD23	Ki67
CD23	CD23	Cyclin D1	TdT
Cyclin D1	Cyclin D1	Карра	_
Карра	Ki67	Lambda	
Lambda			
	Panel A 2:33:06 BCL2 BCL6 CD3 CD5 CD10 CD20 CD20 CD21 CD23 CD23 Cyclin D1 Kappa	Panel A 2:33:06Panel B 2:36:07BCL2BCL2BCL6BCL6CD3CD3CD5CD5CD10CD10CD20CD20CD21CD23CD23CD23Cyclin D1Cyclin D1KappaKi67	Panel A 2:33:06Panel B 2:36:07Panel C 2:28:39BCL2BCL2BCL2BCL6BCL6CD3CD3CD3CD5CD5CD5CD10CD10CD10CD20CD20CD21CD23CD23CD23CV21n D1Cyclin D1Cyclin D1Kappa

NCCN Clinical Practice Guidelines in Oncology (NCCN Guidelines®) Non-Hodgkin's Lymphomas. Version 4.2014.



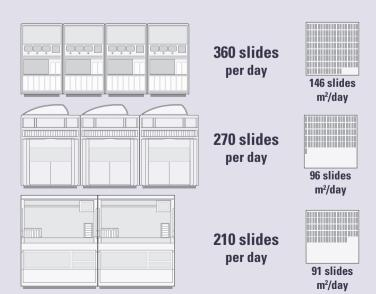
DELIVER THE LAST SLIDE WITH THE FIRST... BECAUSE IT'S THE COMPLETE CASE THAT MATTERS

MAKE A DIFFERENCE TO LABORATORY MANAGEMENT

Put every inch of space to work. BOND-III's small footprint increases the value of your laboratory.

Meet the demands of ever-increasing slide volumes with the space you have. BOND-III is not only the smallest free-standing IHC/ISH stainer, it also produces the most amount of slides per square meter.

With BOND-III, you can make every inch of your lab count.



All instruments drawn to 1:63 scale from published data.

MAKE A DIFFERENCE TO TEAM PRODUCTIVITY

BOND-III helps create high performance teams as its optimized user experience makes common tasks fast and efficient.

YOUR WORKFLOW, YOUR WAY

- » Independent trays allow flexible case management.
- » Run continuously with random reagent access. Load antibodies and detection systems whenever you need them.



AN INTERFACE DESIGNED WITH THE USER IN MIND

BOND-II

most reliable.*

93% of labs

NO SURPRISES

Withstand the volumes of the busiest labs – confidently approach each day with BOND-III's unmatched reliability.

ILLUMINATE YOUR NEXT STEP

Ascertain bulk reagent levels and status changes at a glance with BOND-III's unique active lighting system.

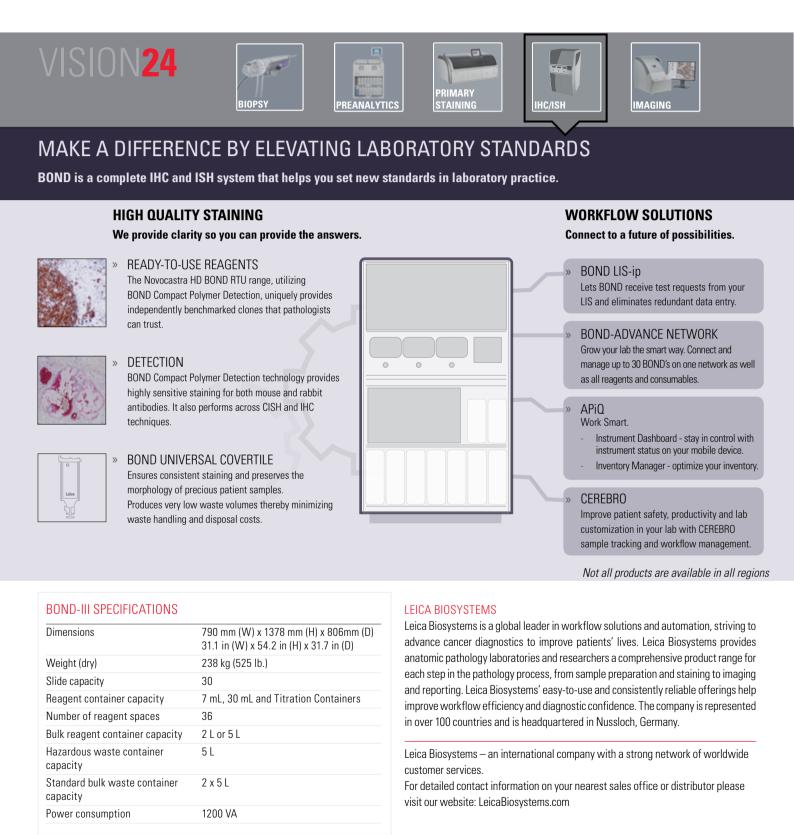
- » Fill bottles anytime.
- » Visual alerts when bottles need attention.



feica

LeicaBiosystems.com





Copyright © 2018 by Leica Biosystems Melbourne Pty Ltd, Melbourne, Australia. LEICA and the Leica Logo are registered trademarks of Leica Microsystems IR GmbH. APIQ, CEREBRO, Novocastra and BOND are trademark's of Leica Biosystems and its affiliates 1757 Rev C · 09/2018